

Micro Commercial Components

Micro Commercial Components 20736 Marilla Street Chatsworth CA 91311

Phone: (818) 701-4933 (818) 701-4939 Fax:

DB101 THRU DB107

Features

- Lead Free Finish/RoHS Compliant(Note 1) ("P" Suffix designates RoHS Compliant. See ordering information) 4-PIN DIP Package
- Glass Passivated Diode Construction
- UL Recognized File # E165989
- High Surge Current Capability Case Material: Molded Plastic. UL Flammability Classification Rating 94V-0 and Rating 1

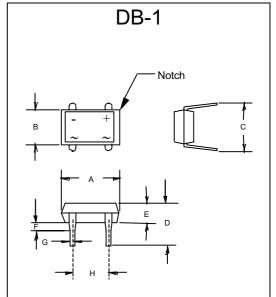
1 Amp Single Phase **Glass Passivated Bridge Rectifier** 50 to 1000 Volts

Maximum Ratings

Operating Junction Temperature: -55°C to +150°C

Storage Temperature: -55°C to +150°C

MCC	Device	Maximum	Maximum	Maximum
Catalog	Marking	Recurrent	RMS	DC
Number		Peak Reverse	Voltage	Blocking
		Voltage		Voltage
DB101	DB101	50V	35V	50V
DB102	DB102	100V	70V	100V
DB103	DB103	200V	140V	200V
DB104	DB104	400V	280V	400V
DB105	DB105	600V	420V	600V
DB106	DB106	800V	560V	800V
DB107	DB107	1000V	700V	1000V



Electrical Characteristics @ 25°C Unless Otherwise Specified

Average Forward Current	$I_{F(AV)}$	1 A	T _A = 40°C
Peak Forward Surge Current	I _{FSM}	50A	8.3ms, half sine
Maximum Instantaneous Forward Voltage	V _F	1.1V	I _{FM} = 1.0A; T _J = 25°C
Maximum DC Reverse Current At Rated DC Blocking Voltage	I _R	10μA 0.5mA	$T_{J} = 25^{\circ}C$ $T_{J} = 125^{\circ}C$
Typical Junction Capacitance	С	25pF	Measured at 1.0MHz, V _R =4.0V

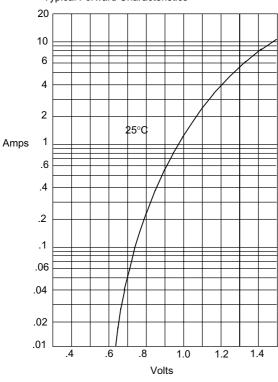
Notes:1. High Temperature Solder Exemption Applied, see EU Directive Annex 7.

DIMENSIONS						
	INCHES		MM			
DIM	MIN	MAX	MIN	MAX	NOTE	
Α	.316	.335	8.05	8.51		
В	.245	.255	6.20	6.50		
С	.300	.350	7.60	8.90		
D	.236	.299	6.01	7.60		
E	.102	.130	2.60	3.30		
F	.060		1.50		Тур	
G	.016	.022	.41	.56	Тур	
Н	.195	.205	5.00	5.20		



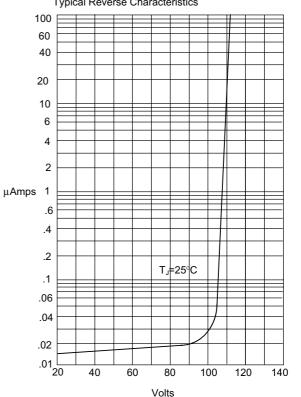
DB101 thru DB107

Figure 1
Typical Forward Characteristics

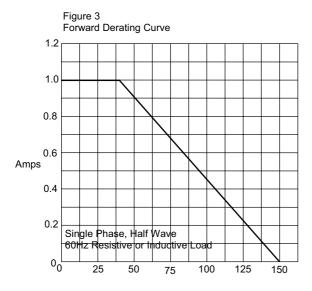


Instantaneous Forward Current - Amperes/ersus Instantaneous Forward Voltage - Volts

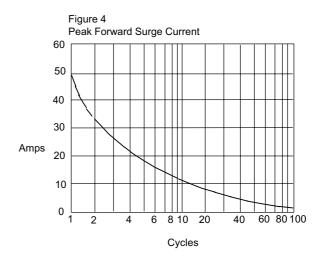
Figure 2
Typical Reverse Characteristics



Instantaneous Reverse Leakage Current - MicroAmperesersus Percent Of Rated Peak Reverse Voltage - Volts



Average Forward Rectified Current - Ambient Temperature - C



Peak Forward Surge Current - Amperesversus Number Of Cycles At 60Hz - Cycles



Ordering Information

Device	Packing
(Part Number)-BP	Bulk;50pcs/tube

IMPORTANT NOTICE

Micro Commercial Components Corp. reserves the right to make changes without further notice to any product herein to make corrections, modifications, enhancements, improvements, or other changes. Micro Commercial Components Corp. does not assume any liability arising out of the application or use of any product described herein; neither does it convey any license under its patent rights ,nor the rights of others . The user of products in such applications shall assume all risks of such use and will agree to hold *Micro Commercial Components Corp* . and all the companies whose products are represented on our website, harmless against all damages.

APPLICATIONS DISCLAIMER

Products offer by Micro Commercial Components Corp. are not intended for use in Medical, Aerospace or Military Applications.